

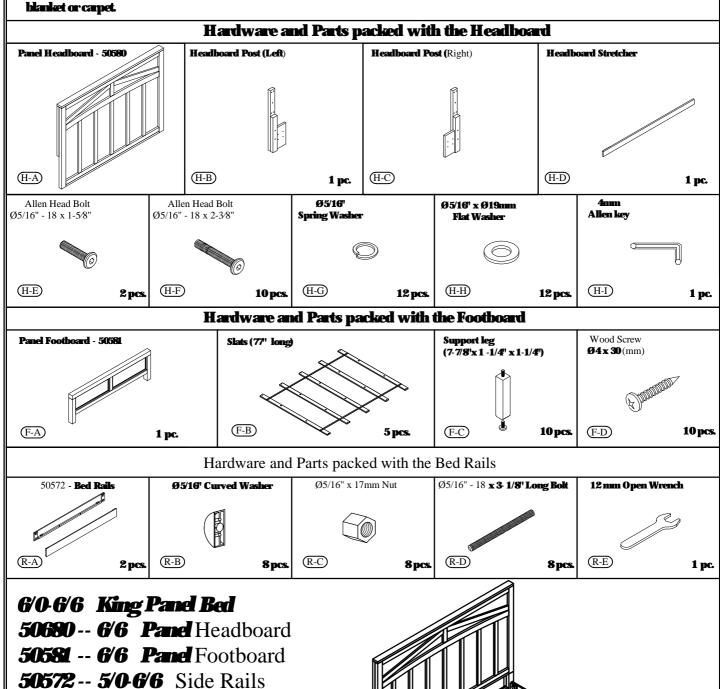
enril: <u>info@riverside furniture com</u>

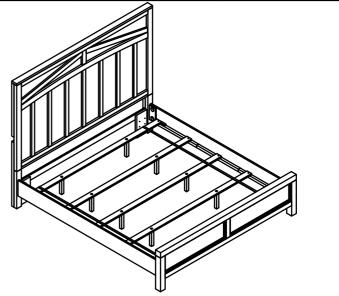
Bozeman Bedroom Assembly Instructions Made in Viet Nam

6/0-6/6 King Panel Bed

Waning:

- Be sure to check all packing material carefully for small parts, which may have come loose inside the carton during shipment.
- To prevent possible scratches and damage, this furniture MUST BE ASSEMBLED BY TWO PEOPLE on a soft surface such as a blanket or carnet.



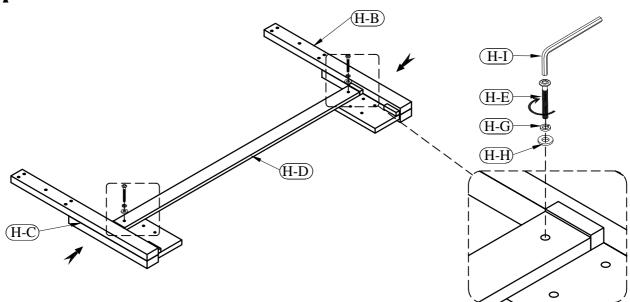


Riverside FURNITURE with info@riverside furniture com Bozeman Bedroom Assembly Instructions Page 2 of 6

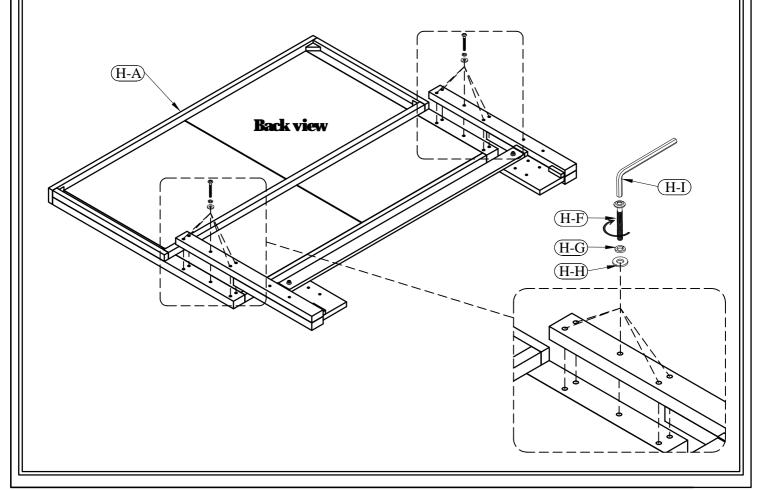
Made in Viet Nam
6/0- 6/6 King Panel Bed

50580 -- 6/6 Pand Headboard

Step 1



Step 2



Riverside FURNITURE with info@riverside furniture com

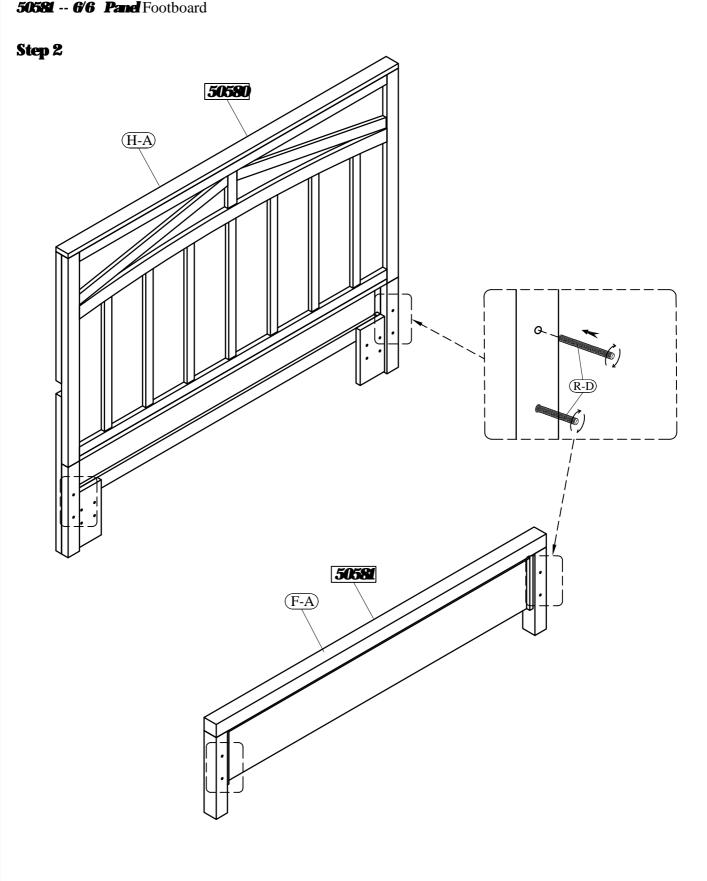
Bozeman Bedroom Assembly Instructions Page 3 of 6

Made in Viet Nam

Made in Viet Nam

6/0-6/6 King Panel Bed

50580 -- 6'6 Panel Headboard **50581 -- 6'6 Panel** Footboard





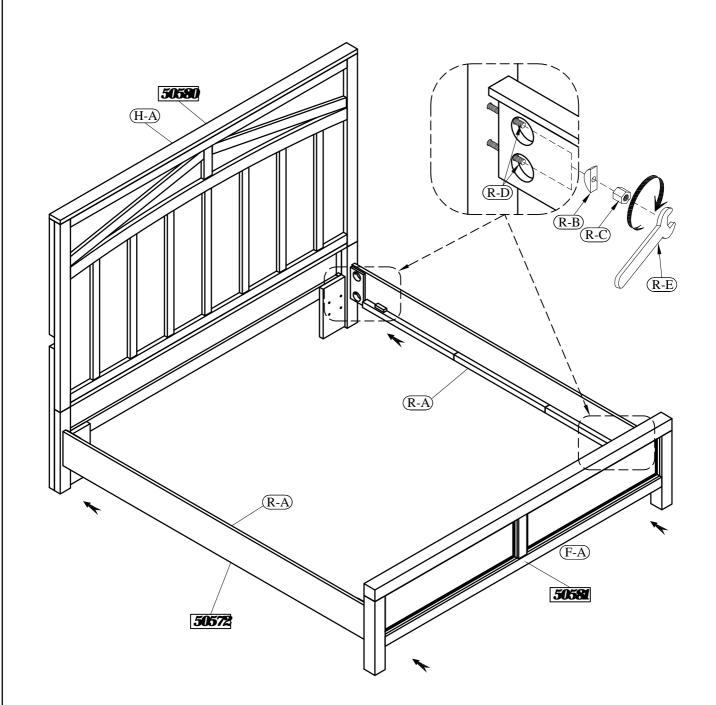
Bozeman Bedroom Assembly Instructions

Made in Viet Nam
6/0- 6/6 King Panel Bed

Page 4 of 6

50680 -- 6/6 Panel Headboard **50581 -- 6/6 Panel** Footboard **50572 -- 5/0-6/6** Side Rails

Step 3



Page 5 of 6 Riverside Bozeman Made in Viet Nam Bedroom6/0-6/6 King Panel Bed Assembly Instructions info@riverside furniture com Step 4 (F-B) Step 5 (F-D) Φ (F-B)

Adjustable Leveler



Bozeman Bedroom Assembly Instructions Made in Viet Nam
6/0- 6/6 King Panel Bed

6'0-6'6King **Pand** Bed **50580--6'6 Pand** Headboard

USE THESE HOLES FOR ATTACHING WOOD SIDE RAILS. ALL HARDWARE IS INCLUDED WITH THE SIDE RAILS. USE THESE HOLES TO ATTACH A 6'OKING SIZE METAL BED FRAME CUSTOMER TO PROVIDE HARDWARE **USE THESE HOLES TO ATTACH A 6/6 KING SIZE** METAL BED FRAME CUSTOMER TO PROVIDE HARDWARE

The headboard may be used alone with a Eastern King or California King size metal bed frame.